FIELD SUPPORT FACTS

Key Facts and Figures for the United Nations Department of Field Support

KEY FIGURES

PEACEKEEPING MISSIONS





170,200 Authorized PKM personnel incl. UNSOA



\$8.1 billion est. PKM budget incl. UNSOA 1



\$376 million Support Acc't + UNLB excl. ERP

POLITICAL MISSIONS AND OTHERS



8 SPMs + others Special political missions + others



Auth. personnel in 12 SPMs + 8 others



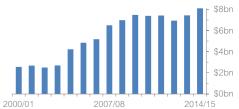
90 million est. budget 12 SPMs + 8 others

MISSION SUPPORT AND SECURITY



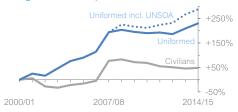
PEACEKEEPING BUDGET TRENDS

Combined budget of PKMs incl. UNSOA in \$bn 3



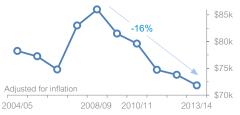
PEACEKEEPING PERSONNEL TRENDS

Change in authorized personnel levels since 2000/01 ⁴



COST PER PEACEKEEPER

Expenditure per uniformed personnel since 2004/05 5



FIELD SUPPORT ENVIRONMENT

- Overall deployment levels will reach a new peak and **budgets** will climb to record levels in 2015/16.
- The newest missions are in large, remote and land-locked areas with poor markets and infrastructure.
- Most missions are likely to face continued security risks including increased targeting of UN personnel and asymmetric security threats.
- Missions with previously relatively stable environments have to adapt to fluid regional security dynamics.
- Crises triggered by conflict, humanitarian or health disasters continue to affect operations and may require rapid mission upscaling and downscaling.
- **Downward financial pressures** will not relent and higher costs from new reimbursement levels must be absorbed.

PRIORITIES FOR 2015/16

- 1. Enable operations in more remote, dangerous environments: prioritize safety, security and welfare of personnel, and expand shared services for nonlocation dependent functions.
- 2. Strengthen collaboration with troops and police: prioritize joint planning and deployment synchronization with OMA, ensure that new units become rapidly operational, enable more proactive, flexible and mobile operations.
- 3. Improve quality of service delivery: deliver more consistent and higher quality services for clients, measure performance rigorously, top priority is for RSCE, with fullest support of client missions and HQ, to deliver improved performance and customer satisfaction.
- 4. Ensure corporate reforms work in the field: improve supply chain management, restructure mission support, expand shared services, and roll out Umoja extension 1.
- 5. Be careful with limited resources: absorb cost increases within existing budgets, find creative solutions for clients, reduce fixed costs, review resources and find productivity gains.

PEACEKEEPING MISSIONS INCL. UNSOA

sonnel / budgets in \$m as of 31 Dec (see notes)

FACT SHEET | 31 DEC 2014

Mission	Est.	Uniform	Civilian	Budget
MINURSO	1991	245	278	\$54
MINUSCA	2014	11,800	1,476	\$629
MINUSMA	2013	12,640	1,609	\$831
MINUSTAH	2004	7,572	1,791	\$500
MONUSCO	2010	22,016	4,541	\$1,397
UNAMID	2007	19,248	4,011	\$1,154
UNDOF	1974	1,284	168	\$64
UNFICYP	1964	929	150	\$58
UNIFIL	1978	15,000	966	\$510
UNISFA	2011	5,376	309	\$319
UNMIK	1999	16	372	\$43
UNMIL	2003	6,661	1,621	\$427
UNMISS	2011	13,800	3,090	\$1,097
UNMOGIP	1949	39	70	\$20
UNOCI	2004	8,692	1,385	\$494
UNSOA	2009	22,126	489	\$490
UNTSO	1948	157	229	\$74
Total # 16+1		147,598	22,555	\$8,136

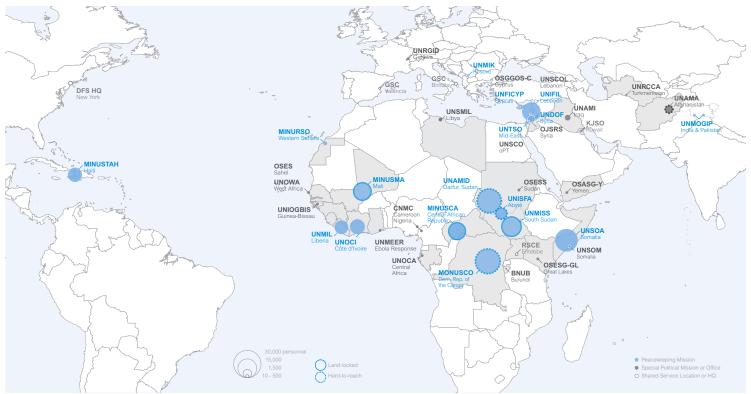
SPECIAL POLITICAL MISSIONS + OTHERS 2

Office (Cluster)	Est.	Uniform	Civilian	Budget
BNUB (III)	2011	2	123	\$14.7
CNMC (III)	2002	1	12	\$5.8
OJSRS (I)	2012		80	\$12.6
OSES (I)	2012		15	\$3.3
OSESSS (I) 33	2011		8	\$1.7
OSASG-Y (I) 34	2012		33	\$5.1
OSESG-GL (I)	2013		26	\$4.4
OSGGOS-C (I)	1974		19	\$3.4
UNAMA (IV)	2002	21	1,690	\$191.4
UNAMI (IV)	2003	291	951	\$136.3
UNIOGBIS (III)	2010	18	129	\$20.8
UNOCA (III)	2011		27	\$5.8
UNOWA (III)	2001	2	44	\$9.4
UNMEER 35	2014		368	\$204.5
UNRCCA (III)	2007		30	\$2.9
UNRGID	2011		7	\$2.2
UNSCO 32	1999		65	\$17.6
UNSCOL (III)	2007		83	\$8.8
UNSMIL (III)	2011		384	\$69.4
UNSOM (III)	2013	6	223	\$70.2
Total # 12+8		341	4,428	\$790.3

HEADQUARTERS AND SERVICE CENTRES

Office	Est.	Civilian	Budget
DFS NY	2007	424	\$67
UNLB	1994	425	\$71
RSCE 10	2012	350	\$44
KJSO 10	2012	85	\$8
Total # 4		1,284	\$190

OVERVIEW OF SUPPORTED OPERATIONS AND AUTHORIZED DEPLOYMENT



Circles indicate size of authorized personnel deployment. The boundaries and names shown and the designations used on this map do not imply official endorsement or acceptance by the United Nations.

TROOPS + POLICE: PEACEKEEPING

Contributions at 30 Nov 2014 excl. UNSOA (rounded) 11 Troop+ME Police Country **Total** Bangladesh 7.961 1.314 9.275 8.9% C Pakistan 1,002 8,141 7,139 7.8% 7,458 468 7.6% India 7.926 Ethiopia 7,777 33 7,810 7.5% 5,127 557 5,684 5.4% Rwanda 4,443 Nepal 766 5,209 5.0% Ghana 2,810 183 2,993 2.9% Nigeria 2,552 396 2,948 2.8% 1,771 1,052 2,823 2.7% Senegal 2,178 413 2,591 2.5% Egypt 114 Other 42.674 6.246 48.920 47%

FINANCING: PKMs

Member state, assess'd 15		Member state, assess'd 16		
Country	Share	Country	Share	
US	28.38%	US	22.00%	
Japan	10.83%	Japan	10.83%	
France	7.22%	Germany	7.14%	
Germany	7.14%	France	5.59%	
UK UK	6.68%	UK	5.18%	
*3 China	6.64%	* China	5.15%	
Italy	4.45%	Italy	4.45%	
Russia	3.15%	Canada	2.98%	
Canada	2.98%	Spain	2.97%	
Spain	2.97%	◆ Brazil	2.93%	
183 Other	19.56%	183 Other	30.78%	

FINANCING: SPMs

Share
22.00%
10.83%
7.14%
5.59%
5.18%
5.15%
4.45%
2.98%
2.97%
2.93%
30.78%

100.00%

[1] 26%

DEPLOYMENT STATUS: PEACEKEEPING

91,890

12,430

As of 30 Nov 2014 incl. recent start-ups, excl. UNSOA 12

83% 104,320 of 125,500 auth. uniformed personnel
86% 18,940 of 22,100 auth. civilian personnel + UNV

100%

104,320

CIVILIANS

Total # 124

Deployment as of 31 Oct 2014 or as indicated

Int'l	Nat'l	UNV	Total
5,310	11,800	1,830	18,780
1,187	2,017	75	3,279
107	281		388
			424
	5,310	5,310 11,800 1,187 2,017	, , ,

Member state, assess d			
Country	Share		
US	28.38%		
Japan	10.83%		
France	7.22%		
Germany	7.14%		
UK UK	6.68%		
** China	6.64%		
Italy	4.45%		
Russia	3.15%		
Canada	2.98%		
Spain	2.97%		
183 Other	19 56%		

Total # 193

LOGISTICS ENVIRONMENT: PEACEKEEPING

Total # 193

100.00%

Share of auth, mission personnel by environment 1

Environment	Personnel	
[1] Land-locked	44,300	
[2] Hard-to-reach	51,600	
[3] Other	69,300	[3]
Total	170,200	41%

SECURITY AND SAFETY: PEACEKEEPING

Area of ops in 'substantial', 'high' or 'extreme' danger 18



OTHER FIELD SUPPORT FIGURES

Figures according to budgets or indicated 19 Description Value Number of aircraft (PKMs+SPMs) 220+10Number of UN vehicles (PKMs+SPMs) 13k+1K

Number of medical facilities (PKMs) 310 Rations budget / year (PKMs) \$375m Meals delivered / day 300,000 Water provided / day 10m ltrs Power generated / day 313 MVA Fuel / year (air, ground, facilities, PKMs) 20 350m ltrs Passengers on rotation flights / year 21 294,000 Cost / flying hour (avg, mission aircraft) 23 \$6,200 Cost of out-mission travel / pers. (avg) 24 \$650 Support staff as % of civilians 26 62% Women as % of int'l and nat'l civilians 27 29% | 18% National staff as % of civilians (ex. UNV)28 68% Civilians per 1 security staff (avg, PKMs) 25 7:1

For official figures refer to reports of the Secretary-General. See overleaf for notes and sources.

3,277

86

For feedback or ideas contact gfss-dfs@un.org

FIELD SUPPORT CLIENT SATISFACTION

Fatalities since 1948 30

Fatalities 1 Jan to 30 Sep 2014 30

Results of staff survey Aug 2014; 7,500 respondents $^{\rm 31}$

I am generally satisfied with the field support services I receive	61% Yes
I have confidence DFS reforms will improve field support in 3-10 yrs	60% Yes

UNITED NATIONS | FIELD SUPPORT FACT SHEET | 31 DEC 2014

NOTES AND SOURCES

Please note that this fact sheet is not intended to replace information from official UN reports or other sources listed below. For current and official figures, please refer directly to the sources. For feedback and ideas, please contact gfss-dfs@un.org

- 1 Estimate of full year requirements for 2014/15 pending approval of final budgets for MINUSCA, UNAMID and UNMISS.
- 2 Figures for Special Political Missions and other offices refer only to those supported by the Department of Field Support. The total figures are higher. Civilians include UNVs.
- 3 For historic figures on peacekeeping requirements, see for example the annual Support Account budget reports. For 2014/15 see http://www.un.org/ga/search/ view_doc.asp?symbol=A/68/742
- 4 For historic figures on peacekeeping requirements, see for example the annual Global Review of Peace Operations. For 2013 see http://cic.nyu.edu/content/ annual-review-global-peace-operations-2013
- 5 The cost per peacekeeper is calculated as actual and audited expenditure for PKMs excl. UNSOA, Support Account and UNLB divided by the average reported troop and police deployments. To account for price changes, figures are adjusted for inflation, using the average annual inflation rate for OECD countries, given that these countries account for more than 90 percent of assessed funding.
- 6 Approved budgets are published in the annual Overview Report XXX. Final 12-month budgets for MINUSCA, UNAMID and UNMISS are pending approval. Figures used here are estimates and subject to change. Civilians include UNVs.
- 10 Costs for the RSCE and KJSO are carried by the participating missions. Figures shown here are cost estimates. For the RSCE budget, see page 140 of the Overview Report on Peacekeeping Financing 2014/15 http://www.un.org/ga/search/ view_doc.asp?symbol=A/68/731
- 11 For statistics on troop and police deployment see http://www.un.org/en/peace-keeping/resources/statistics/contributors.shtml
- 12 For summary statistics on military, police and civilian deployment see http://www. un.org/en/peacekeeping/resources/statistics/factsheet.shtml
- 15 For rates of assessment for peacekeeping up to 31 Dec 2015 see http://www. un.org/en/ga/search/view_doc.asp?symbol=A/67/224/Add.1
- 16 For rates of assessment for the biennium 2014-15 see http://www.un.org/ga/search/view_doc.asp?symbol=ST/ADM/SER.B/889

- 17 For operations classified as 'land-locked' or 'hard-to-reach' see map above.
- 18 Based on size of area by security level as assessed by the United Nations Department of Security and Safety, whereby 'substantial' refers to security level 4, 'high' refers to level 5 and 'extreme' refers to level 6.
- 19 Unless indicated, all figures refer to budgeted deployments and costs as documented in IRIS, not yet including MINUSCA. Actual figures will differ.
- 20 Estimate
- 21 Estimate
- 22 All reimbursement costs are averages across peacekeeping missions. Figures differ substantially between missions. Contigent refers to funded troops and formed police units.
- 23 Average. Figures differ substantially for various aircraft types and peacekeeping missions.
- 24 Average. Figures differ substantially for various peacekeepin missions and destinations.
- 25 Average including travel costs.
- 26 Average across peacekeeping missions.
- 27 As in Monthly FPD Statistics as of 31 July 2014. Excludes UNVs.
- 28 As in Monthly FPD Statistics as of 31 July 2014. Excludes UNVs.
- 29 Average across peacekeeping missions.
- 30 For statistics on fatalities see http://www.un.org/en/peacekeeping/resources/statistics/fatalities.shtml
- 31 Gray area shows % of responding with neutral or negative opinion.
- 32 UNSCO is not a category III mission for budget purposes. Figures are estimates.
- 33 OSESS 2014/15 budget and personnel estimate.
- 34 OSASG-Y 2014/15 budget and personnel estimate.
- 35 UNMEER budget and personnel estimate as of 30 Nov 2014.

United Nations Assistance Mission in Afghanistan

ACRONYMS

Average

avg.

sqkm

Square kilometres

BNUB	United Nations Office in Burundi	UNAMI	United Nations Assistance Mission for Iraq
CNMC	Cameroon Nigeria Mixed Commission	UNAMID	African Union-United Nations Hybrid Operation in Darfur
COE	Contingent-owned equipment	UNDOF	United Nations Disengagement Observer Force
DFS NY	United Nations Department of Field Support, New York	UNFICYP	United Nations Peacekeeping Force in Cyprus
est.	established	UNIFIL	United Nations Interim Force in Lebanon
GSC	Global Service Centre	UNIOGBIS	United Nations Integrated Peacebuilding Office in Guinea-Bissau
HQ	Headquarters	UNISFA	United Nations Interim Security Force for Abyei
KJSO	Kuwait Joint Support Office	UNLB	United Nations Logistics Base Brindisi
MINURSO	United Nations Mission for the Referendum in Western Sahara	UNMEER	United Nations Mission for Ebola Emergency Response
MINUSCA	United Nations Multidimensional Integrated Stabilization Mission in the	UNMIK	United Nations Interim Administration Mission in Kosovo
	Central African Republic	UNMIL	United Nations Mission in Liberia
MINUSMA	United Nations Multidimensional Integrated Stabilization Mission in Mali	UNMISS	United Nations Mission in the Republic of South Sudan
MINUSTAH	United Nations Stabilization Mission in Haiti	UNMOGIP	United Nations Military Observer Group in India and Pakistan
MONUSCO	United Nations Organization Stabilization Mission in the Democratic	UNOCA	United Nations Regional Office for Central Africa
	Republic of the Congo	UNOCI	United Nations Operation in Côte d'Ivoire
OSES	Office of the Special Envoy of the Secretary-General for the Sahel	UNOWA	United Nations Office for West Africa
OSESSS	Office of the Special Envoy of the Secretary-General for Sudan and South	UNRCCA	United Nations Regional Centre for Preventive Diplomacy in Central Asia
	Sudan	UNRGID	United Nations Representative to the Geneva International Discussions
PK	Peacekeeping	UNSCO	United Nations Special Coordinator for the Middle East Peace Process
PKMs	Peacekeeping Missions	UNSCOL	Office of the United Nations Special Coordinator for Lebanon
RSCE	Regional Service Centre Entebbe	UNSMIL *	United Nations Support Mission in Libya
SASG-Y	Special Adviser to the Secretary-General on Yemen	UNSOA	United Nations Support Office for AMISOM
SESG-GL	Special Envoy of the Secretary-General to the Great Lakes Region	UNSOM	United Nations Assistance Mission in Somalia
SGGOS-C	Secretary General's Good Offices Mission in Cyprus	UNTSO	United Nations Truce Supervision Organization
SPMs	Special Political Missions	UNV	United Nations Volunteer

UNAMA